

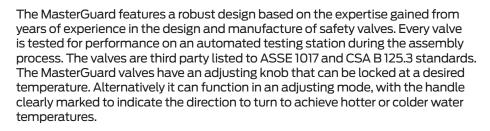
Product Submittal										
Job Name		Contractor								
Date		Tag								
Architect/Owner		Notes								

MasterGuard Series—Lead Free

DESCRIPTION

The MasterGuard Series is a High Flow Temperature Actuated Mixing Valve that mixes hot water with cold to deliver tempered water at a controlled temperature up to $150^{\circ}F$ ($66^{\circ}C$) maximum.

The MasterGuards are central mixers intended for installation in the plant room of commercial and industrial facilities to distribute controlled temperature water to the domestic hot water system of a whole building or a section of the building. The MasterGuard incorporates a fast acting, high quality thermostatic element that senses the outlet water temperature and reacts to maintain a stable delivery temperature even under changing flows or variations in supply temperatures. The valve also greatly reduces the outlet flow in the event of a cold water supply failure.



The MasterGuard is shipped complete as a kit with service fittings (integral shut-off valve and gauge port) on each inlet. The check valve and strainer assembly are housed in the body of the valve for easy serviceability. The valves comes with a temperature gauge that could be mounted either on the mixed outlet or the two inlets. The service fittings have a female inlet thread that secure to the base through union connections. The mix water outlet is female NPT. The MasterGuard series is available in sizes from 3/4" to 2".



Accurate temperature control, even at very low flows. Faster to commission, greater user comfort and safety.

Fast reaction to changes in flow rate or supply temperature: Constant outlet temperature for greater comfort!

Robust, low complexity construction:
Superior reliability, improved user safety.

Listed by IAPMO, CSA, and ASSE: Inspector friendly, peace of mind!









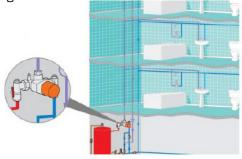


SPECIFICATION

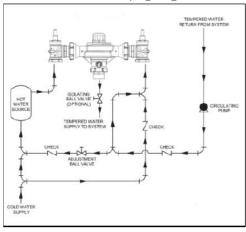
A Temperature Actuated Mixing Valve shall be installed at hot water source to distribute tempered water throughout the domestic hot water system with mixed temperature setting as required by the local plumbing codes. The valve shall have a thermostatic control mechanism based on the expanding wax principle. The valve shall be certified to ASSE 1017, CSA B 125.3, NSF 372 and NSF/ANSI 61 standards and shall be listed by a third party. The valve shall be complete with integral shut-off valve isolators, strainers, check valves and gauge ports on each inlet. The valve shall be a Cash Acme MasterGuard.

TYPICAL INSTALLATION

The MasterGuards are central mixers intended for installation in the plant room of commercial and industrial facilities to distribute controlled temperature water to the domestic hot water system of a whole building or section of a building.



Recirculation Piping Diagram



SPECIFICATION DATA

Performance:

Outlet temperature range $85-150^{\circ}F$ ($29.4-66^{\circ}C$) Factory set temp. range $116.5^{\circ}F \pm 3.5^{\circ}F$ ($47^{\circ}C \pm 2^{\circ}C$) Hot temp. supply range $120-180^{\circ}F$ ($48.9-82.2^{\circ}C$) Cold temp. supply range $39-80^{\circ}F$ ($3.9-26.7^{\circ}C$) Maximum pressure $125^{\circ}PF$ ($47^{\circ}C$)

Materials:

Body Lead-Free Brass

Seals EPDM

Springs Stainless Steel Internal cap Brass

Piston PTFE Coated Stainless Steel

AVAILABLE CONNECTIONS

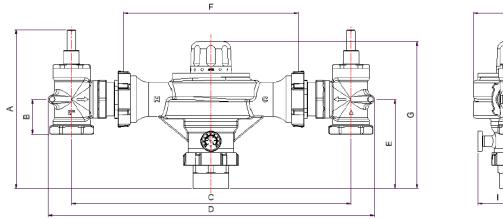
Model	Part #	Inlet (NPT) x Outlet (NPT)							
MasterGuard 630	25763	3/4" x 1"							
MasterGuard 640	25764	1" x 1-1/4"							
MasterGuard 650	25765	1-1/4 x 1-1/2"							
MasterGuard 660	25766	1-1/2" x 1-1/2"							
MasterGuard 670	25767	1-1/2" x 2"							
MasterGuard 680	25767	2" x 2"							





CERTIFICATIONS

The Cash Acme MasterGuard is certified to ASSE 1017, CSA B125.3, and listed by IAPMO, CSA, and ASSE for use in accordance with U.S and Canadian plumbing codes.



			FLOW AT	MINIMUM	DIMENSIONS (approximate)														WEIGHT					
MODEL	INLET	OULET	45 PSI	FLOW RATE	Α		В		С		D		E		F		G		Н		1		WEIGHT	
			(GPM)	(GPM)	in.	mm	in.	mm	in.	mm	in.	mm	in.	mm	in.	mm	in.	mm	in.	mm	in.	mm	lb	kg
Mixer 630	3/4"	1"	64	5	7.3	186	1.4	36	12.1	307	14.5	368	5.2	132	7.6	193	9.0	229	3.6	92	2.0	51	10.3	4.7
Mixer 640	1"	1-1/4"	64	5	7.5	190	1.5	38	13.0	330	15.4	391	5.4	136	7.6	193	9.2	233	3.6	92	2.0	51	11.1	5.0
Mixer 650	1-1/4"	1-1/2"	129	6	9.8	250	1.8	46	14.7	373	17.5	445	6.3	161	8.7	221	10.6	268	4.5	113	2.3	58	21.2	9.6
Mixer 660	1-1/2"	1-1/2"	144	6	9.8	250	2.1	53	15.9	404	18.7	475	6.3	161	8.7	221	10.6	268	4.5	113	2.3	58	22.1	10.0
Mixer 670	1-1/2"	2"	191	10	9.9	251	2.1	53	19.1	485	21.9	556	6.4	162	12.2	310	10.8	274	6.1	156	2.8	71	30.4	13.8
Mixer 680	2"	2"	208	10	11	284	2.5	64	19.8	503	23.1	587	6.3	160	12.2	310	10.8	274	6.1	156	2.8	71	34.6	15.7

